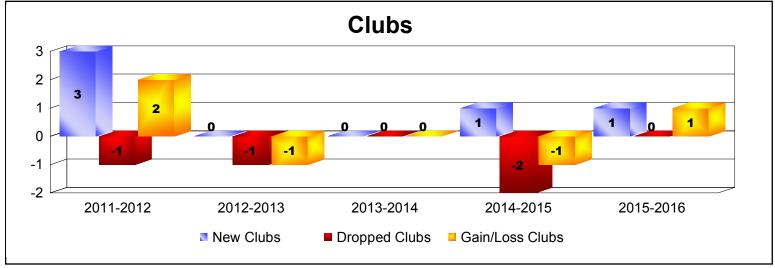
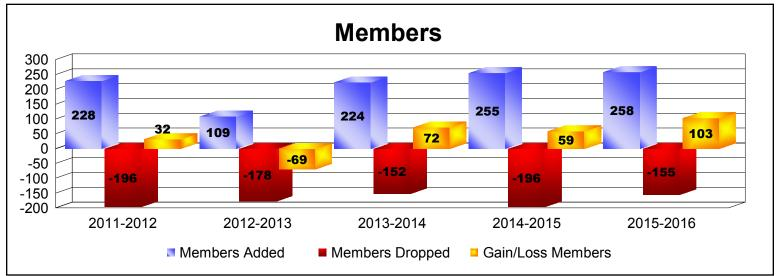
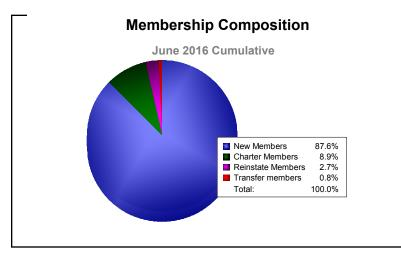
District 337 E

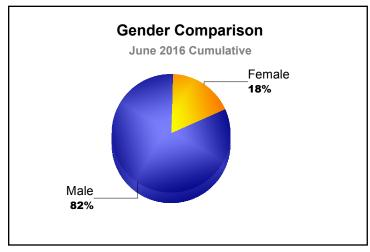
As of June 2016 Cumulative

Year	New Clubs	Dropped Clubs	Gain/ Loss Clubs	New Members	Charter Members	Reinstate Members	Transfer Members	Total Member Added	Total Members Dropped	Gain/ Loss Members
2011-2012	3	-1	2	127	81	3	17	228	-196	32
2012-2013	0	-1	-1	106	0	0	3	109	-178	-69
2013-2014	0	0	0	220	0	1	3	224	-152	72
2014-2015	1	-2	-1	179	54	4	18	255	-196	59
2015-2016	1	0	1	226	23	7	2	258	-155	103
Average	1	-1	0	172	32	3	9	215	-175	39









MBR0065 Page 1 of 1 9/15/2016 10:44:34AM